BetterLiving Wheeled Walker Push Down



Designed for general indoor use, the Push Down Wheeled Walker incorporates a unique brake activation system making it ideal for physically or cognitively impaired users.

The alloy frame makes this wheeled walker especially lightweight, while the tube-in-tube construction significantly increases stability and durability. Six inch castors ensure easy operation and manoeuvrability on interior surfaces and through doorways.

The unique push-down brake mechanism makes the product especially easy to operate for people with physical or cognitive difficulties. Brakes are automatically activated by downward pressure on the handles or by sitting on the seat. Handle height can be adjusted easily to best suit the user, with an extension range of 135 mm to suit users of average weight and height.

The fully moulded PU seat is completely seamless, reducing the potential for skin tear or abrasion, plus foam backrest for added comfort when seated.



BetterLiving Wheeled Walker Push Down



 Colour
 Cherry Red

 Code
 BL1553

 Capacity
 130 kg

 Weight
 8 kg

 ARTG 176830

 ISO 11199-3:2005

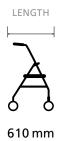
 Warranty
 1 year

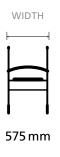
Cleverly concealed beneath the seat is a PVC pouch, offering additional security for small personal valuables.

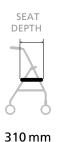
With the added convenience of both basket and bag that can be used together (basket fits inside the bag to conceal contents) or individually. Both items are removable, for the security and transport of goods when leaving the wheeled walker unattended.

Easy closing mechanism and compact fold down design for convenient transport or storage.















CASTOR SIZE



215 mm

THERAPEUTIC DEVICES SHOULD ONLY BE USED IN ACCORDANCE WITH MANUFACTURERS INSTRUCTIONS AND UNDER THE CONSENT, SUPERVISION AND MANAGEMENT OF A SUITABLY QUALIFIED HEALTH PROFESSIONAL.

